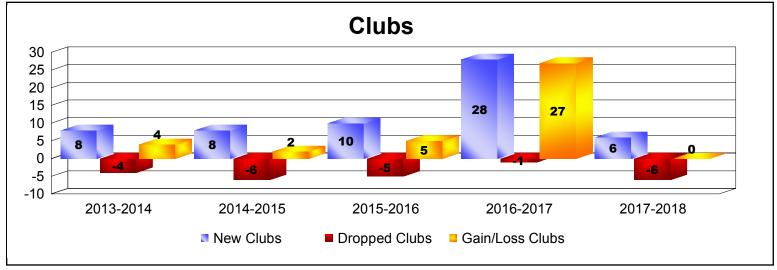
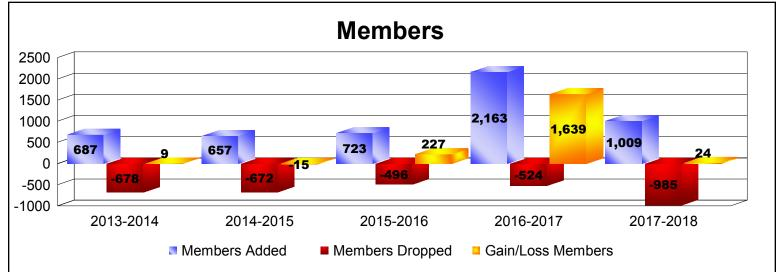
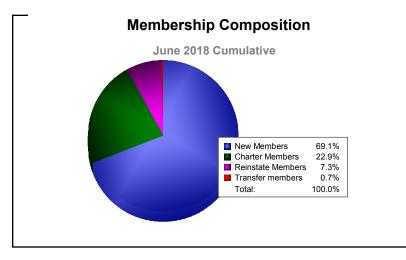
District 318 D

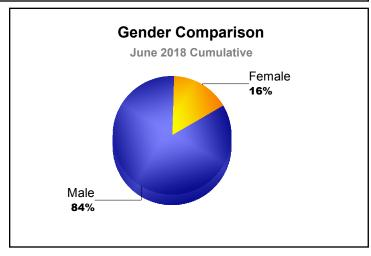
As of June 2018 Cumulative

Year	New Clubs	Dropped Clubs	Gain/ Loss Clubs	New Members	Charter Members	Reinstate Members	Transfer Members	Total Member Added	Total Members Dropped	Gain/ Loss Members
2013-2014	8	-4	4	281	265	134	7	687	-678	9
2014-2015	8	-6	2	319	268	65	5	657	-672	-15
2015-2016	10	-5	5	366	307	43	7	723	-496	227
2016-2017	28	-1	27	1279	780	89	15	2163	-524	1639
2017-2018	6	-6	0	697	231	74	7	1009	-985	24
Average	12	-4	8	588	370	81	8	1048	-671	377









MBR0065 Page 1 of 1 8/27/2018 9:24:55AM